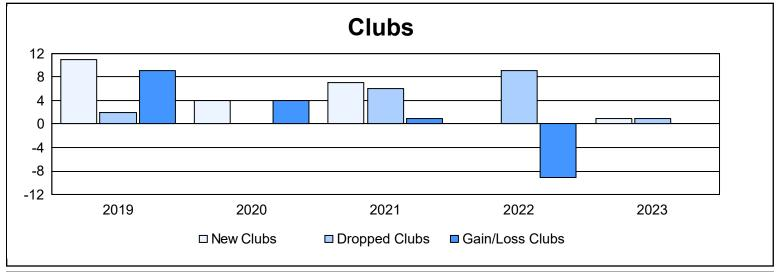
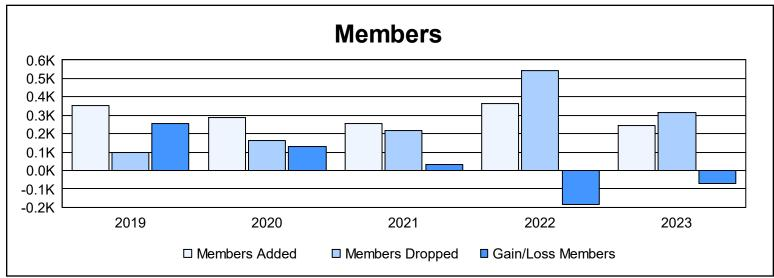
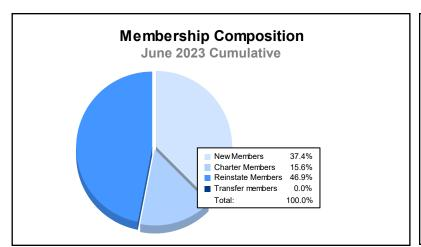
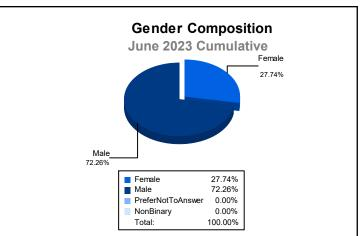
District 301A4 As of June 2023 Cumulative

Year	New Clubs	Dropped Clubs	Gain/ Loss Clubs	New Members	Charter Members	Reinstate Members	Transfer Members	Total Member Added	Total Members Dropped	Gain/ Loss Members
2018-2019	11	2	9	65	283	4	0	352	96	256
2019-2020	4	0	4	188	89	11	1	289	161	128
2020-2021	7	6	1	39	214	1	0	254	219	35
2021-2022	0	9	-9	60	93	205	3	361	544	-183
2022-2023	1	1	0	91	38	114	0	243	316	-73
Average	5	4	1	89	143	67	1	300	267	33









MBR0065 Page 2 of 2 9/8/2023 4:13:25PM